AQA

GCSE **COMBINED SCIENCE: TRILOGY**

Foundation Tier Paper 6: Physics 2F

Specimen 2018

Time allowed: 1 hour 15 minutes

Materials

For this paper you must have:

- a ruler •
- a calculator
- the Physics Equation Sheet (enclosed).

Instructions

- Answer all questions in the spaces provided.
- Do all rough work in this book. Cross through any work you do not want to be marked.

Information

- There are 70 marks available on this paper.
- The marks for questions are shown in brackets.
- You are expected to use a calculator where appropriate.
- You are reminded of the need for good English and clear presentation in your answers.
- When answering questions 02.3 and 06.6 you need make to sure that your answer:
 - is clear, logical, sensibly structured
 - fully meets the requirements of the question
 - shows that each separate point or step supports the overall answer.

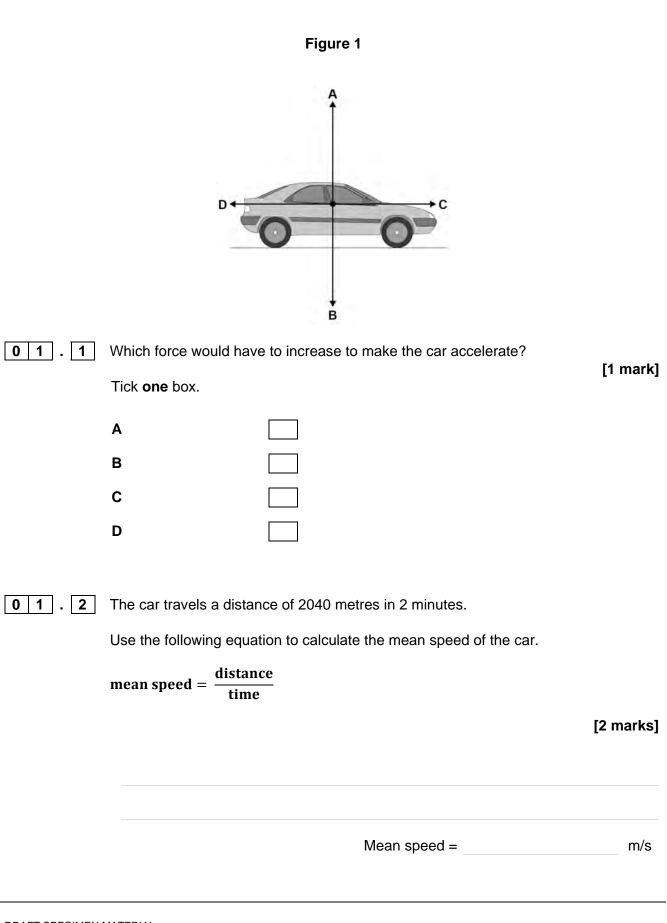
Advice

In all calculations, show clearly how you work out your answer.

Please write clearly, in block capitals, to allow character computer recognition.
Centre number
Surname
Forename(s)
Candidate signature

This draft qualification has not yet been accredited by Ofqual. It is published to enable teachers to have early sight of our proposed approach to GCSE Combined Science: Trilogy. Further changes may be required and no assurance can be given that this proposed qualification will be made available in its current form, or that it will be accredited in time for first teaching in September 2016 and first award in August 2018.

Figure 1 shows the forces acting on a car moving at a constant speed.



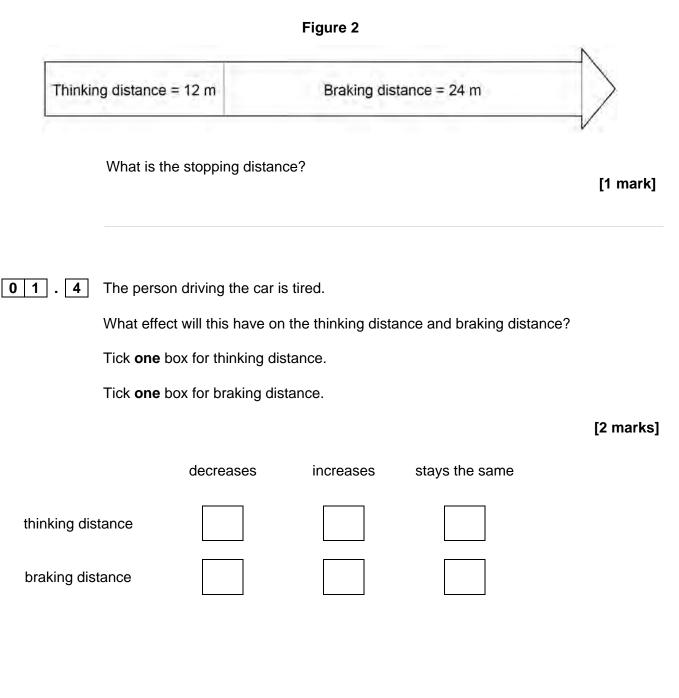
DRAFT SPECIMEN MATERIAL

0 1

Typesetter code

0 1 . 3 The car makes an emergency stop.

Figure 2 shows the thinking distance and braking distance of the car.

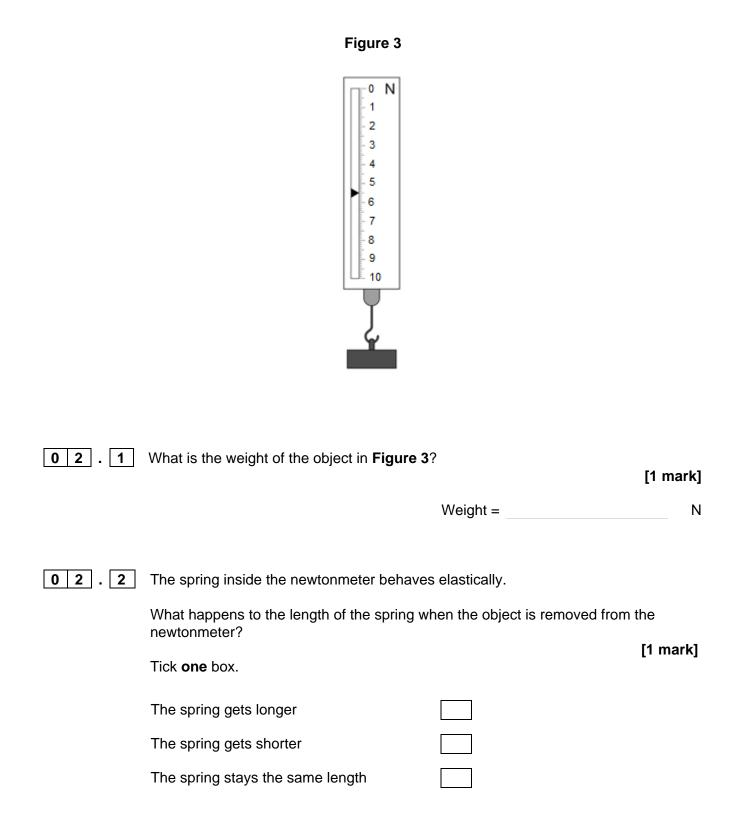


Turn over for the next question

0 2

A newtonmeter measures the weight of objects.

Look at Figure 3.



02.3	A student carried out a practical to investigate the extension of a spring.

Write a method the student could have used.	[4 m
4 What could be done to improve the accuracy in this invest	tigation?

02.4	What could be done to improve the accuracy in this investigation?		[2 marks]
Tick two boxes.			
	Use a pointer from the spring to measure the length.		

e de la pointer nom the opining to mededare the longth.	
Use a stronger spring in the practical.	
Use a new spring between each reading.	
Make sure the spring is stationary before measuring length.	
Use a longer rule when measuring length.	

The student added weights to a spring and measured the extension of the spring.

Figure 4 shows his results.

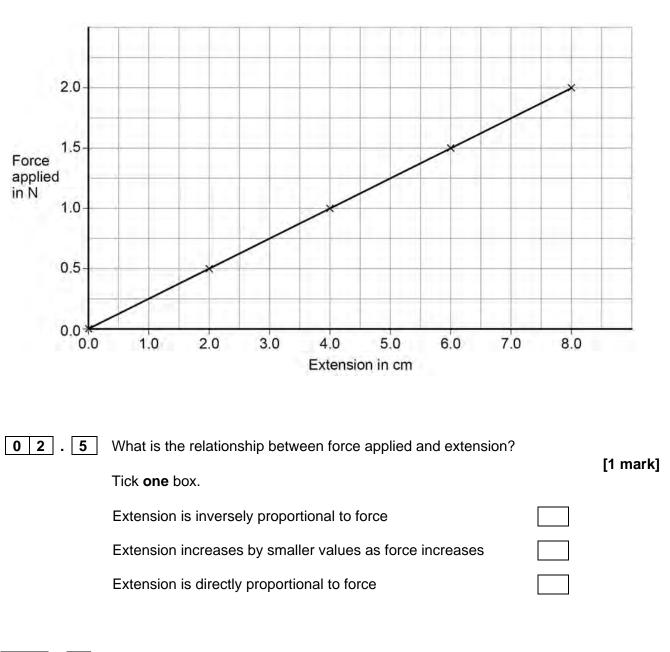


Figure 4

0 2 . 6 Use **Figure 4** to determine the additional force needed to increase the extension in the spring from 5.0 cm to 7.0 cm.

[1 mark]

Force needed = N

0 2 . **7 Table 1** shows some results with a different spring.

Tabl	e 1

Force applied in N	Extension in m
0.0	0.000
0.5	0.025
1.0	0.050
1.5	0.075

What would the extension be with a force of 2.0 N?

Tick one box.

0.080 m	
0.090 m	
0.095 m	
0.100 m	

0 2 . 8 The spring constant for the spring in **Table 1** is 20 N/m.

Calculate the work done in stretching the spring until the extension of the spring is 0.050m

Use the correct equation from the Physics Equation Sheet.

[2 marks]

Work done = J

[1 mark]

0 3 A student investigated the force needed to raise a mass through different liquids at a constant speed.

She set up the apparatus shown in Figure 5.

Figure 5

0 Ť 2 3 Newtonmeter 4 5 6 8 9 10 String Liquid Measuring cylinder Mass

0 3 . 1

In the investigation there are several variables.

Draw **one** line from each variable to the correct description for this investigation.

[3 marks]

Variable	Description	
Control	Distance the mass was lifted	
Descendant	Value of force on the newtonmeter	
Dependent	Mass	
Independent	Type of liquid	

Table 2 shows the student's results.

Та	ble	2
		_

Liquid	Force in N
Water	10.0
Washing up liquid	11.1
Glycerol	11.5
Syrup	13.8

0 3 . **2** What was the resolution of the newtonmeter?

Tick **one** box.

0.1 N	
0.5 N	
1 N	
10 N	

[1 mark]

Question 3 continues on the next page

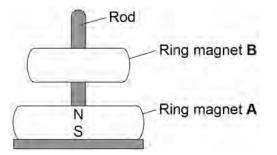
03.3	The student wanted to display her results.	
	How should she display her results?	14
	Tick one box.	[1 mark]
	A bar chart	
	A line graph	
	A pie chart	
03.4	Give a reason for your answer to part 03.3 .	[1 mark]
03.5	A force of 13.8 N was used to lift the mass 30 cm vertically through the liqu Use the following equation to calculate the work done in lifting the mass. Work done = force \times distance	iid.
	Choose the correct unit from the box.	[3 marks]
	J m/s N	
	Work done =	
	Unit =	

A magnetic toy uses ring-shaped magnets.

Look at Figure 6.

The magnets can move up and down the rod. Ring magnet **B** appears to float.





0 4 . 1 The magnetic poles are labelled on ring magnet **A**.

Label the magnetic poles on ring magnet **B**.

[1 mark]

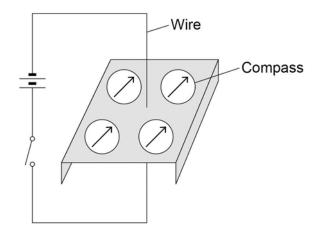
0 4 . 2 What would happen if ring magnet **B** was turned upside down? [1 mark]

Question 4 continues on the next page

Figure 7 shows four plotting compasses arranged around a wire.

The needle of a compass is a magnet.

Figure 7



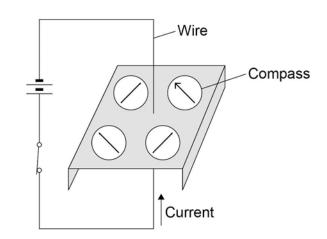
0 4 . 3 In Figure 7 the switch is open and there is no current in the wire.

Explain why the compass needles all point in the same direction.

[2 marks]

Figure 8 shows the switch closed.

Figure 8



0 4 . 4 There is now a current in the wire.

The compass needles change direction.

On **Figure 8** draw arrowheads on the three incomplete compass needles to show their direction.

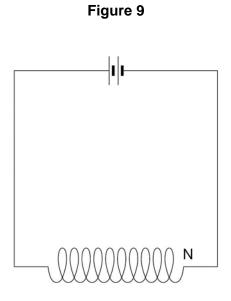
[1 mark]

0 4 . 5 What would happen to the direction of the compass needles if the current was reversed?

[1 mark]

Question 4 continues on the next page

Figure 9 shows a coil of wire in a circuit.



0 4 . 6 On **Figure 9** draw the magnetic field due to the current in the coil.

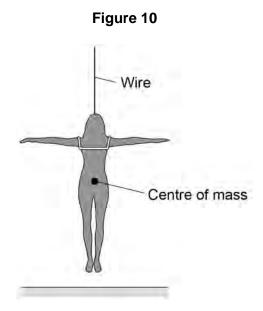
[3 marks]

Turn over for the next question



An actor is attached to a wire so that she can hang above the stage.

Look at Figure 10.



0 5 . 1 On Figure 10 draw two arrows to show the forces acting on the actor. [2 marks]

 0 5 . 2
 Which two forces are acting on the actor?
 [2 marks]

 Tick two boxes.
 Air resistance force
 [2 marks]

 Air resistance force
 [2 marks]

 Electrostatic force
 [3 marks]

 Gravitational force
 [3 marks]

 Magnetic force
 [3 marks]

 Tension force
 [3 marks]

0 5 . 3	The actor hangs above the stage in a stationary position.	
	What is the resultant force on the actor?	[1 mark]
		[1 mark]
	Resultant force =	N
0 5 . 4	The actor has a mass of 70 kg.	
	Gravitational field strength = 9.8 N/kg	
	Use the following equation to calculate the weight of the actor.	
	Weight = mass × gravitational field strength	
	Give your answer to 2 significant figures.	[2 marks]
	Weight of actor =	N
0 5 . 5	A motor pulls vertically upwards on the wire with a force of 720 N.	
	Calculate the resultant force on the actor.	[1 mark]
	Resultant force =	Ν

Question 5 continues on the next page

	Acceleration of actor =	m/s ²
0 5 . 7	Calculate the acceleration of the actor.	[3 marks]
	Equation	
0 5 . 6	Write down the equation that links acceleration, mass and resultant force.	[1 mark]
	The resultant force on the actor is 25 N.	
	This actor is attached to the wire and the motor pulls her vertically upwards	i.
	Another actor has a mass of 65 kg.	

Turn over for the next question

0 6 Four students tested their reaction times using a computer program.

When a green light appeared on the screen the students had to press a key.

Table 3 shows their results.

Student	Reaction time in s			Mean reaction	
Student	Test 1	Test 2	Test 3	time in s	
Boy 1	0.28	0.27	0.26	0.27	
Boy 2	0.28	0.47	0.22	0.25	
Girl 1	0.31	0.29	0.27	0.29	
Girl 2	0.32	0.30	0.29	0.30	

Table 3

06. **1** What is meant by 'reaction time' in this experiment?

[1 mark]

0 6 . 2 Boy 2 had an anomalous result in **Test 2**.

Suggest a reason why.

[1 mark]

0 6 . 3 Give one conclusion that can be made from the results in Table 3.

[1 mark]

0 6 . 4 Suggest further evidence that you could collect to support your conclusion.

[1 mark]

Reaction time is important at the start of a race.

Table 4 shows the time taken by a boy to run different distances.

Distance in m	Time in s
100	12.74
200	25.63
800	139.46

Table 4

0 6 . 5 Reaction time is more important in a 100 m race than in an 800 m race.

Explain why.

[2 marks]

Question 6 continues on the next page

Two girls, **A** and **B**, ran an 800 m race.

Figure 11 shows how the distance changed with time.

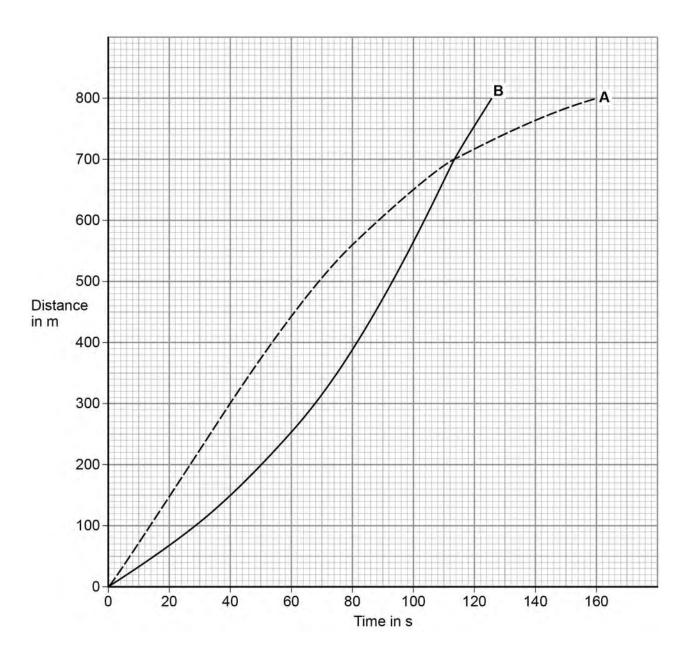


Figure 11

Turn over for the next question

0 7 A baby monitor has a sensor unit that transmits an image of the baby and the noises the baby makes to a monitor unit.

The monitor unit then displays an image of the baby and emits the noises the baby makes.

07. 1 Compare the properties of the waves that transmit images and noises from the monitor unit.

[4 marks]

0 7 . 2	The sensor unit can detect infrared and visible light.
	Suggest one advantage of being able to detect infrared. [1 mar
0 7 . 3	Write down the equation that links frequency, wave speed and wavelength.
	[1 mar
	Equation
0 7 . 4	The signals for the monitor unit are transmitted as electromagnetic waves with a wavelength of 0.125 m.
	Wave speed of electromagnetic waves = 3×10^8 m/s
	Calculate the frequency of the signal. [3 mark
	Frequency =

END OF QUESTIONS

There are no questions printed on this page

Copyright information

Permission to reproduce all copyright material has been applied for. In some cases, efforts to contact copyright-holders may have been unsuccessful and AQA will be happy to rectify any omissions of acknowledgements in future papers if notified. If you have any queries please contact the Copyright Team, AQA, Stag Hill House, Guildford, GU2 7XJ.

Copyright $\ensuremath{\mathbb{C}}$ 2016 AQA and its licensors. All rights reserved.